2024 EADA Survey

2024 EADA Survey

Institution: (108232)

User ID: E1082321

Screening Questions

Please answer these questions carefully as your responses will determine which subsequent data entry screens are appropriate for your institution.

1. How will you report Operating (Game-day) Expenses?

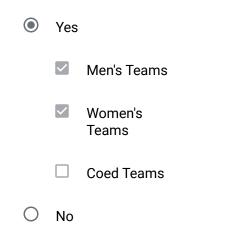
By Team O Per Participant

2. Select the type of varsity sports teams at your institution.

\checkmark	Men's Teams
\checkmark	Women's Teams

Coed Teams

3. Do any of your teams have assistant coaches?



- If you save the data on this screen, then return to the screen to make changes, note the following:
- 1) If you select an additional type of team remember to include associated data for that type of team on subsequent screens;
- 2) If you delete a type of team but have already entered associated data on other screens, all associated data for that type of team will be deleted from subsequent

screens. However, because the survey system has to recalculate the totals, you must re-save every screen.

Sports Selection - Men's and Women's Teams

Select the varsity sports teams at your institution.

Sport	Men's	Women's	Sport	Men's	Women's
Archery			Badminton		
Baseball	\checkmark		Basketball	\checkmark	\checkmark
Beach Volleyball			Bowling		
Cross Country			Diving		
Equestrian			Fencing		
Field Hockey			Football		
Golf	\checkmark	\checkmark	Gymnastics		
Ice Hockey			Lacrosse		
Rifle			Rodeo		
Rowing			Sailing		
Skiing			Soccer	\checkmark	\checkmark
Softball		\checkmark	Squash		
Swimming			Swimming and Diving (combined)		
Synchronized Swimming			Table Tennis		
Team Handball			Tennis		
Track and Field (Indoor)			Track and Field (Outdoor)		

10/8/24, 9:01 AM			2024 EADA	A Survey
Track and Field and Cross Country (combined)	\checkmark	Volleyball		
Water Polo		Weight Lifting		
Wrestling		Other Varsity Sports (Specify sports in the caveat box.)*		

Caveat (Specify Other Varsity Sports):

*Use the caveat to list the "Other Varsity Sports" if you checked the box above. You should only include intercollegiate varsity sports in your EADA disclosures. *The caveat on this screen is for internal use and does not appear on the EADA Dissemination Website (public site). If you want information to appear on the public site, enter it on the Athletic Participation screen.

lf	you save the da	ata on this screer	, then return t	to the screen to	o make change	s, note the
	following:					

- 1) If you select an additional team remember to include associated data for that sport on subsequent screens;
- 2) If you delete a sport but have already entered associated data on other screens, all associated data for that sport will be deleted from subsequent screens. However, because the survey system has to recalculate the totals, you must re-save every screen.

Athletics Participation - Men's and Women's Teams

Enter the number of participants as of the day of the first scheduled contest.

Varsity Teams	Men's Teams	Women's Teams
Baseball	25	

10/8/24, 9:01 AM	2024 EADA Survey		
Basketball	23	18	
Golf	6	7	
Soccer	30	25	
Softball		25	
Tennis		10	
Track and Field and Cross Country (combined)	58	47	
Track and Field (Indoor)	25	20	
Track and Field (Outdoor)	25	20	
Cross Country	8	7	
Volleyball		19	
Total Participants Men's and Women's Teams	142	151	
Unduplicated Count of Participants (This is a head count. If an individual participates on more than one team, count that individual only once on this line.)	117	126	

*For each men's or women's team that includes opposite sex participants, specify the number of male and the number of female students on that team in this caveat box. This does not apply for coed teams. *If you selected **Other Sports**, specify which team(s) are included. *Additionally, provide any other clarifying information here.

If you save the data on this screen, then return to the screen to make changes, please note you must re-save every screen because the survey system has to recalculate the totals.

Head Coaches - Men's Teams


. .

For each men's team, indicate whether the head coach is male or female, was assigned to the team on a full-time or part-time basis, and whether the coach was employed by the institution on a full-time basis or on a part-time or volunteer basis, by entering a 1 in the appropriate field.

The Swimming and Diving (combined) fields allow up to 2 head coaches. The Track and Field and Cross Country (combined) fields allow up to 3.

	Male Head Coaches	Female Head Coaches	
Varsity Teams	Assigned Assigned Full- Part- to Team to Team Time Time on a on a InstitutionInstitution Full- Part- EmployeeEmployee Time Time or Basis Basis Volunteer	Assigned Assigned Full- Part- to Team to Team Time Time on a on a InstitutionInstitution Full- Part- EmployeeEmployee Time Time or Basis Basis Volunteer	Total Head Coaches
Baseball			1
Basketball			1
Golf			1
Soccer			1
Track and Field and Cross Country (combined)	22		2

2024 EADA Survey



CAVEAT

Head Coaches - Women's Teams

For each women's team, indicate whether the head coach is male or female, was assigned to the team on a full-time or part-time basis, and whether the coach was employed by the institution on a full-time basis or on a part-time or volunteer basis, by entering a 1 in the appropriate field.

The Swimming and Diving (combined) fields allow up to 2 head coaches. The Track and Field and Cross Country (combined) fields allow up to 3.

	Male Head Coaches	Female Head Coaches	
Varsity Teams	Assigned Assigned Full- Part- to Team to Team Time Time on a on a InstitutionInstitution Full- Part- EmployeeEmployee Time Time or Basis Basis Volunteer	Assigned Assigned Full- Part- to Team to Team Time Time on a on a InstitutionInstitution Full- Part- EmployeeEmployee Time Time or Basis Basis Volunteer	Total Head Coaches
Basketball			1
Golf			
Soccer			
Softball			1
Tennis			1

10/8/24, 9:01 AM		2024 EADA Survey	
Track and Field and Cross Country (combined)	22		2
Volleyball			
Coaching Position Totals	2 2 4 0	4 0 4 0	8
CAVEAT			

Head Coaches' Salaries - Men's and Women's Teams

Enter only salaries and bonuses that your institution pays head coaches as compensation for coaching. Do not include benefits on this screen. Do not include volunteer coaches in calculating the average salary and the Full-Time Equivalent (FTE) Total.


For help calculating the FTE total click on the Instructions link on this screen.

	Men's Teams	Women's Teams	
Average Annual Institutional Salary per Head Coaching Position (for coaching duties only)	80,708	75,000	
Number of Head Coaching Positions Used to Calculate the Average	6	8	
Number of Volunteer Head Coaching Positions (Do not include these coaches in your salary or FTE calculations.)	0	0	
Average Annual Institutional Salary per Full-time equivalent (FTE)	107,611	92,308	

Sum of Full-Time Equivalent (FTE) Positions Used to Calculate the Average

4.50 6.50

CAVEAT



Assistant Coaches - Men's Teams

For each men's team, indicate whether the assistant coach is male or female, was assigned to the team on a full-time or part-time basis, and whether the coach was employed by the institution on a full-time basis or on a part-time or volunteer basis, by entering a 1 in the appropriate field.

	Male Assistant Coaches	Female Assistant Coaches		
	Assigned Assigned Full- Part- to Team to Team Time Time on a on a InstitutionInstitution Full- Part- EmployeeEmployee Time Time or Basis Basis Volunteer	Assigned Assigned Full- Part- to Team to Team Time Time on a on a InstitutionInstitution Full- Part- EmployeeEmployee Time Time or Basis Basis Volunteer	Total Assistant Coaches	
Baseball	2 2		2	
Basketball	2 2		2	
Golf			0	
Soccer			1	
Track and Field and Cross Country (combined)	33		3	

10/8/24, 9:01 AM		2024 EADA Survey
Coaching Position Totals	5 3 8 0	
CAVEAT		

Assistant Coaches - Women's Teams

For each women's team, indicate whether the assistant coach is male or female, was assigned to the team on a full-time or part-time basis, and whether the coach was employed by the institution on a full-time basis or on a part-time or volunteer basis, by entering a 1 in the appropriate field.

	Male Assistant Coaches	Female Assistant Coaches	
Varsity Teams	Assigned Assigned Full- Part- to Team to Team Time Time on a on a InstitutionInstitution Full- Part- EmployeeEmployee Time Time or Basis Basis Volunteer	Assigned Assigned Full- Part- to Team to Team Time Time on a on a InstitutionInstitution Full- Part- EmployeeEmployee Time Time or Basis Basis Volunteer	Total Assistant Coaches
Basketball		2 2	2
Golf			0
Soccer			1
Softball		2 2	2
Tennis			0
Track and Field and	33		3

10/8/24, 9:01 AM Cross Country (combined)		2024 EADA Survey	
Volleyball			
Coaching Position Totals	1 3 4 0	5 0 5 0	9
CAVEAT			

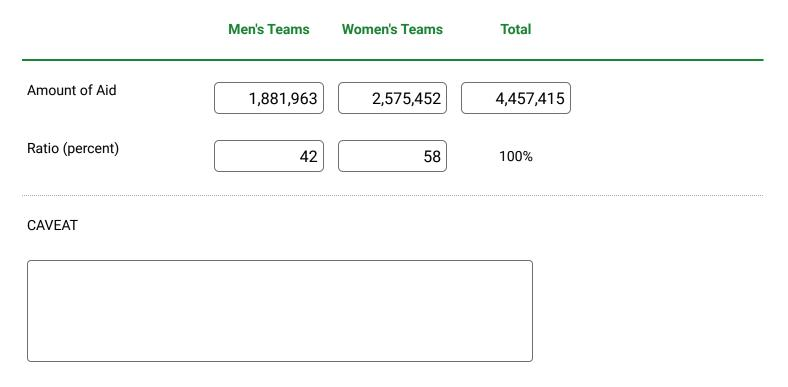
Assistant Coaches' Salaries - Men's and Women's Teams

Enter only salaries and bonuses that your institution pays assistant coaches as compensation for coaching. Do not include benefits on this screen. Do not include volunteer coaches in calculating the average salary and the Full-Time Equivalent (FTE) Total. For help calculating the FTE total click on the Instructions link on this screen.

	Men's Teams	Women's Teams	
Average Annual Institutional Salary per Assistant Coaching Position (for coaching duties only)	65,188	65,340	
Number of Assistant Coaching Positions Used to Calculate the Average	8	9	
Number of Volunteer Assistant Coaching Positions (Do not include these coaches in your salary or FTE calculations.)	0	0	
Average Annual Institutional Salary per Full-time equivalent (FTE)	69,534	69,184	
Sum of Full-Time Equivalent (FTE) Positions Used to Calculate the Average	7.50	8.50	

Athletically Related Student Aid - Men's and Women's Teams

Athletically related student aid is any scholarship, grant, or other form of financial assistance, offered by an institution, the terms of which require the recipient to participate in a program of intercollegiate athletics at the institution. Other student aid, of which a student-athlete simply happens to be the recipient, is not athletically related student aid. If you do not have any aid to report, enter a 0.



Recruiting Expenses - Men's and Women's Teams

Recruiting expenses are all expenses an institution incurs attributable to recruiting activities. This includes, but is not limited to, expenses for lodging, meals, telephone use, and transportation (including vehicles used for recruiting purposes) for both recruits and personnel engaged in recruiting, and other expenses for official and unofficial visits, and all other expenses related to recruiting. If you do not have any recruiting expenses to report, enter a 0.

Men's Teams	Women's Teams	Total

Total

2024 EADA Survey

67,399

CAVEAT

Operating (Game-Day) Expenses - Men's and Women's Teams by Team

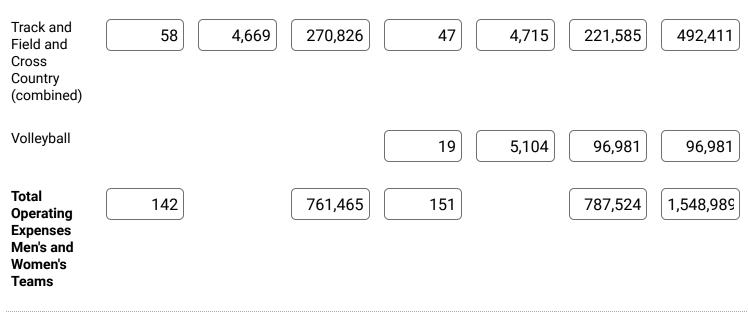
Operating expenses are all expenses an institution incurs attributable to home, away, and neutral-site intercollegiate athletic contests (commonly known as "game-day expenses"), for (A) Lodging, meals, transportation, uniforms, and equipment for coaches, team members, support staff (including, but not limited to team managers and trainers), and others; and (B) Officials.

For a sport with a men's team and a women's team that have a combined budget, click here for special instructions. Report actual numbers, not budgeted or estimated numbers. Please do not round beyond the next dollar.

		Men's Teams		W	'omen's Team	IS	
Varsity Teams	Participants	Operating Expenses per Participant	By Team	Participants	Operating Expenses per Participant	By Team	Total Operating Expenses
Basketball	23	7,607	174,955	18	7,817	140,704	315,659
Baseball	25	6,998	174,961				174,961
Golf	6	9,053	54,318	7	9,470	66,292	120,610
Soccer	30	2,880	86,405	25	3,618	90,460	176,865
Softball				25	4,918	122,956	122,956
Tennis				10	4,855	48,546	48,546

10/8/24,	9:01	AM

2024 EADA Survey



CAVEAT

Note: This screen is for game-day expenses only.

Total Expenses - Men's and Women's Teams

Enter all expenses attributable to intercollegiate athletic activities. This includes appearance guarantees and options, athletically related student aid, contract services, equipment, fundraising activities, operating expenses, promotional activities, recruiting expenses, salaries and benefits, supplies, travel, and any other expenses attributable to intercollegiate athletic activities.

Report actual numbers, not budgeted or estimated numbers. Please do not round beyond the next dollar.

Varsity Teams	Men's Teams	Women's Teams	Total
Basketball	1,028,021	905,959	1,933,980
Baseball	672,222		672,222
Golf	316,680	385,136	701,816

10/8/24, 9:01 AM	2024 EADA Survey		
Soccer	669,864	629,561	1,299,425
Softball		637,269	637,269
Tennis		454,838	454,838
Track and Field and Cross Country (combined)	1,074,658	1,017,056	2,091,714
Volleyball		685,782	685,782
Total Expenses of all Sports, Except Football and Basketball, Combined	2,733,424	3,809,642	6,543,066
Total Expenses Men's and Women's Teams	3,761,445	4,715,601	8,477,046
Not Allocated by Gender/Sport (Expenses not attributable to a particular sport or sports)			972,405
Grand Total Expenses			9,449,451

Total Revenues - Men's and Women's Teams

Your total revenues must cover your total expenses.

Enter all revenues attributable to intercollegiate athletic activities. This includes revenues from appearance guarantees and options, an athletic conference, tournament or bowl games, concessions, contributions from alumni and others, institutional support, program advertising and sales, radio and television, royalties, signage and other sponsorships, sport camps, state or other government support, student activity fees, ticket and luxury box sales, and any other revenues attributable to intercollegiate athletic activities.

Report actual numbers, not budgeted or estimated numbers. Please do not round beyond the next dollar.

Varsity Teams

Men's Teams Women's Teams Total

Basketball	1,028,021	905,959	1,933,980
Baseball	672,222		672,222
	072,222		072,222
Golf	316,680	385,136	701,816
Soccer	669,864	629,561	1,299,425
Softball		637,269	637,269
Tennis		454,838	454,838
Track and Field and Cross Country (combined)	1,074,658	1,017,056	2,091,714
Volleyball		685,782	685,782
Total Revenues of all Sports, Except Football and Basketball, Combined	2,733,424	3,809,642	6,543,066
Total Revenues Men's and Women's Teams	3,761,445	4,715,601	8,477,046
Not Allocated by Gender/Sport (Revenues not attributable to a particular sport or sports)			972,405
Grand Total for all Teams (includes by team and not allocated by gender/sport)			9,449,451

Summary - Men's and Women's Teams

Your Grand Total Revenues must be equal to or greater than your Grand Total Expenses or you will not be able to lock your survey.

		Men's Teams	Women's Teams	Total	
1	Total of Head Coaches' Salaries	484,248	600,000	1,084,248	
2	Total of Assistant Coaches' Salaries	521,504	588,060	1,109,564	
3	<u>Total Salaries (Lines 1+2)</u>	1,005,752	1,188,060	2,193,812	
4	Athletically Related Student Aid	1,881,963	2,575,452	4,457,415	
5	Recruiting Expenses	67,399	82,779	150,178	
6	<u> Operating (Game-Day) Expenses</u>	761,465	787,524	1,548,989	
7	<u>Summary of Subset Expenses (Lines</u> <u>3+4+5+6)</u>	3,716,579	4,633,815	8,350,394	
8	Total Expenses for Teams	3,761,445	4,715,601	8,477,046	
9	<u>Total Expenses for Teams Minus Subset</u> <u>Expenses (Line 8 – Line 7)</u>	44,866	81,786	126,652	
10	Not Allocated Expenses			972,405	
11	<u>Grand Total Expenses (Lines 8+10)</u>			9,449,451	
12	Total Revenues for Teams	3,761,445	4,715,601	8,477,046	
13	Not Allocated Revenues			972,405	
14	<u>Grand Total Revenues (Lines 12+13)</u>			9,449,451	

10/8/2	4, 9:01 AM	2024 EADA Surve	ey	
15	Total Revenues for Teams minus Total	0	0	0
	Expenses for Teams (Line 12-Line 8)			
16	Grand Total Revenues Minus Grand Total Expenses (Line	<u>e 14- Line 11)</u>		0

To return to a data entry screen, click on the link in the Navigation Menu. To proceed to the Supplemental Information screen, click on the link in the Navigation Menu or click on the "Next" button on this screen.

Supplemental Information (optional)

This screen may be used to help the reader better understand the data you have provided, or to help a prospective student-athlete make an informed choice of an athletics program.

This information will be viewable on the EADA public website. Please do not include the names of individuals or write messages to the help desk. To explain specific data entered on a previous screen, please use the caveat box on that screen.

The 2023 Spring season was the last for our baseball program as we no long sponsor that sport, due to this, the program was only funded through the conclusion of the Spring championship season.